

# erwin Data Modeler

# **Metamodel Overview**

Release 2020 R2 SP2

## **Legal Notices**

This Documentation, which includes embedded help systems and electronically distributed materials (hereinafter referred to as the "Documentation"), is for your informational purposes only and is subject to change or withdrawal by erwin Inc. at any time. This Documentation is proprietary information of erwin Inc. and may not be copied, transferred, reproduced, disclosed, modified or duplicated, in whole or in part, without the prior written consent of erwin Inc.

If you are a licensed user of the software product(s) addressed in the Documentation, you may print or otherwise make available a reasonable number of copies of the Documentation for internal use by you and your employees in connection with that software, provided that all erwin Inc. copyright notices and legends are affixed to each reproduced copy.

The right to print or otherwise make available copies of the Documentation is limited to the period during which the applicable license for such software remains in full force and effect. Should the license terminate for any reason, it is your responsibility to certify in writing to erwin Inc. that all copies and partial copies of the Documentation have been returned to erwin Inc. or destroyed.

TO THE EXTENT PERMITTED BY APPLICABLE LAW, ERWIN INC. PROVIDES THIS DOCUMENTATION "AS IS" WITHOUT WARRANTY OF ANY KIND, INCLUDING WITHOUT LIMITATION, ANY IMPLIED WARRANTIES OF MERCHANTABILITY, FITNESS FOR A PARTICULAR PURPOSE, OR NONINFRINGEMENT. IN NO EVENT WILL ERWIN INC. BE LIABLE TO YOU OR ANY THIRD PARTY FOR ANY LOSS OR DAMAGE, DIRECT OR INDIRECT, FROM THE USE OF THIS DOCUMENTATION, INCLUDING WITHOUT LIMITATION, LOST PROFITS, LOST INVESTMENT, BUSINESS INTERRUPTION, GOODWILL, OR LOST DATA, EVEN IF ERWIN INC. IS EXPRESSLY ADVISED IN ADVANCE OF THE POSSIBILITY OF SUCH LOSS OR DAMAGE.

The use of any software product referenced in the Documentation is governed by the applicable license agreement and such license agreement is not modified in any way by the terms of this notice.

The manufacturer of this Documentation is erwin Inc.

Provided with "Restricted Rights." Use, duplication or disclosure by the United States Government is subject to the restrictions set forth in FAR Sections 12.212, 52.227-14, and 52.227-19 (c)(1) - (2) and DFARS Section 252.227-7014(b)(3), as applicable, or their successors.

Copyright © 2021 erwin Inc. All rights reserved. All trademarks, trade names, service marks, and logos referenced herein belong to their respective companies.

### **Contact erwin**

### **Understanding your Support**

Review support maintenance programs and offerings.

#### **Registering for Support**

Access the erwin support site and click Sign in or Sign up to register for product support.

#### **Accessing Technical Support**

For your convenience, erwin provides easy access to "One Stop" support for all editions of erwin Data Modeler, and includes the following:

- Online and telephone contact information for technical assistance and customer services
- Information about user communities and forums
- Product and documentation downloads
- erwin Support policies and guidelines
- Other helpful resources appropriate for your product

For information about other erwin products, visit http://erwin.com/products.

#### **Provide Feedback**

If you have comments or questions, or feedback about erwin product documentation, you can send a message to techpubs@erwin.com.

#### erwin Data Modeler News and Events

Visit <u>www.erwin.com</u> to get up-to-date news, announcements, and events. View video demos and read up on customer success stories and articles by industry experts.

# **Contents**

Legal Notices	2
Contents	4
Diagrams	5
Entity and View Diagram	6
Model and Subject Area Diagram	8
Entity, Attribute, and Key_Group Diagram	12
Entity, Attribute, Key_Group, and Relationship Diagram	14
Attribute, Domain, Default, and Validation Rule Diagram	17

## **Diagrams**

This section includes diagrams that illustrate some of the key portions of the metamodel. These diagrams are provided as a visual counterpart to the textual descriptions of the metadata.

The diagrams are presented in pairs, one using UML notation and the other using IDEF1X notation. The UML notation presents a raw view of the metamodel; the IDEF1X notation presents the view exposed using the ODBC interface.

**Note:** Some of the diagrams include abstract object types. Abstract object types are colored light blue in the diagrams. Although the definitions of these object types exist in the metamodel (termed 'M1'), no instances of them exist within any data model (termed 'M0'). Because no instances exist in any data model, abstract object types are unavailable for M0 queries using the ODBC interface.

Some of the IDEF1X diagrams show vector properties (properties with more than one value). Vector properties are shown as tables colored orange. For more information about the transformations between the raw metamodel view and the ODBC metamodel view, see the *erwin Data Modeler ODBC Reporting Guide*.

This section contains the following topics

**Entity and View Diagram** 

Model and Subject Area Diagram

Entity, Attribute, and Key\_Group Diagram

Entity, Attribute, Key Group, and Relationship Diagram

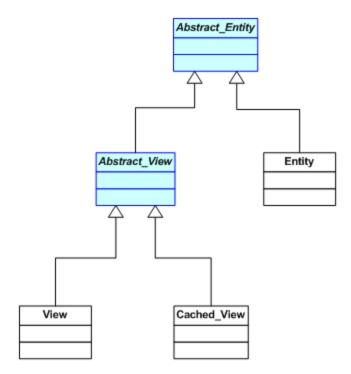
Attribute, Domain, Default, and Validation Rule Diagram

## **Entity and View Diagram**

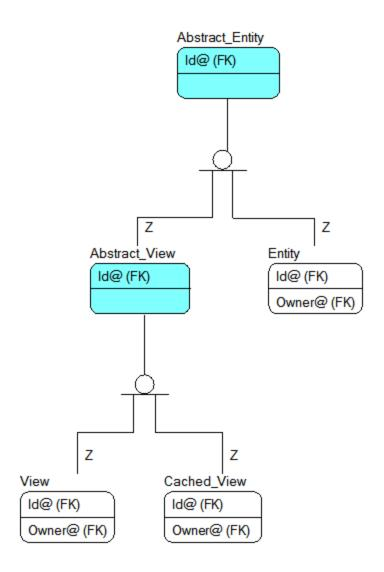
This diagram shows the object type structure for Entities, Views, and Cached Views. This diagram makes the following assertions:

- Entity is a type of Abstract\_Entity
- Abstract\_View is a type of Abstract\_Entity
- Cached\_View is a type of Abstract\_Entity
- View is a type of Abstract\_Entity

Entity and View Diagram--UML Notation:



Entity and View Diagram--IDEF1X Notation:



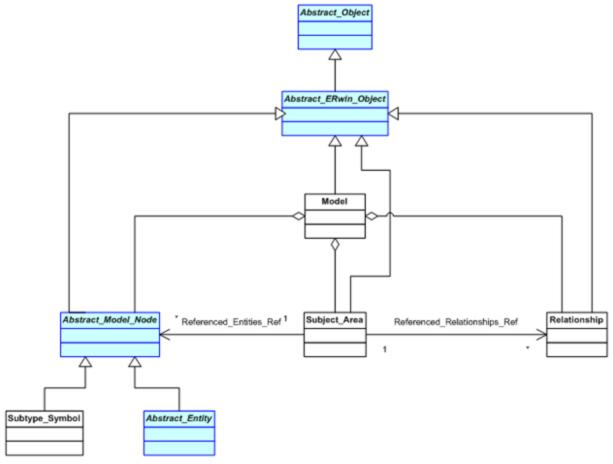
## **Model and Subject Area Diagram**

This diagram shows the storage of Subject Area membership information and makes the following assertions:

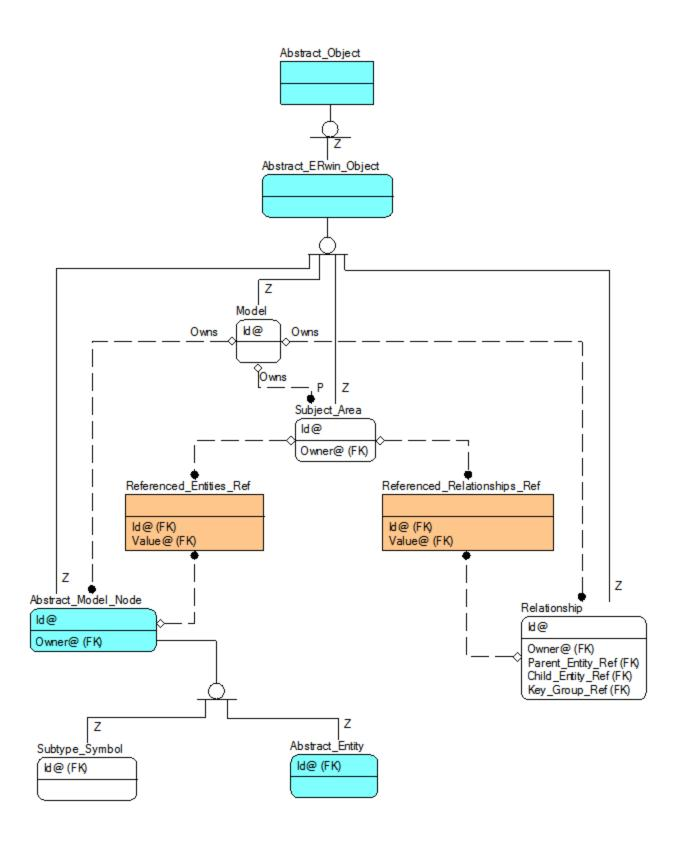
- Abstract ERwin Object is a type of Abstract Object
- The object types Abstract\_Model\_Node, Model, Subject\_Area, and Relationship are all types of Abstract Objects
- The object types Subtype\_Symbol and Abstract\_Entity are both types of Abstract\_ Model Nodes
- Abstract\_Model\_Nodes are owned by Model
- Relationships are owned by Model
- Subject\_Areas are owned by Model
- Subject\_Areas hold their collection of member Abstract\_Model\_Nodes in Referenced\_ Entities\_Ref. When viewed using SCAPI, this is held as a vector reference property on the Subject\_Area. When viewed using ODBC, the associative table Referenced\_Entities\_Ref stores this membership information.
- Subject\_Areas hold their collection of member Relationships in Referenced\_Relationships\_Ref. When viewed using SCAPI this is held as a vector reference property on the Subject\_Area. When viewed using ODBC, the associative table Referenced\_Relationships\_Ref stores the membership information.

**Note:** This data is maintained by erwin Data Modeler based on the data in *Referenced\_Entities\_Ref*. Do not attempt to directly change this data.

Model and Subject Area Diagram--UML Notation:



Model and Subject Area Diagram--IDEF1X Notation:

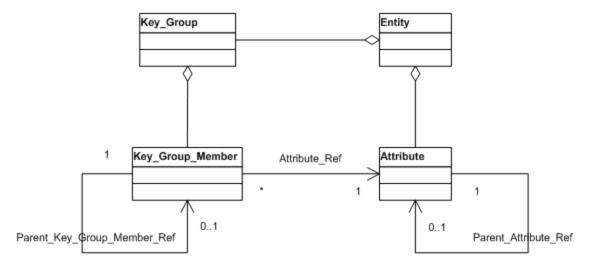


### **Entity, Attribute, and Key\_Group Diagram**

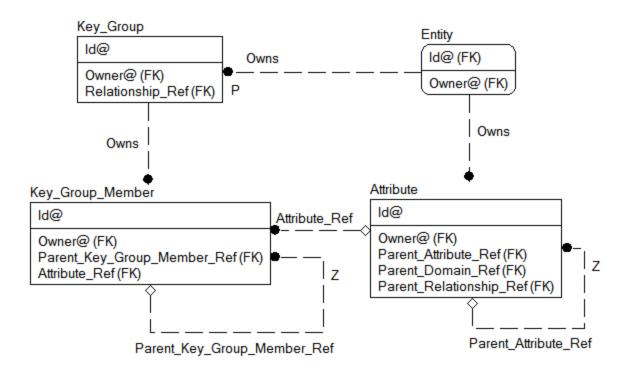
This diagram shows the structure of Entities and Attributes and their associated Key\_Groups and Key\_Group\_Members. This diagram makes the following assertions:

- Attributes are owned by Entities
- Key Groups are owned by Entities
- Key\_Group\_Members are owned by Key\_Groups
- Key\_Group\_Members are linked to their associated Attribute using the Attribute\_Ref
  property
- Key\_Group\_Members are linked to their parent Key\_Group\_Member using the Parent\_Key\_Group\_Member\_Ref property
- Attributes are linked to their parent Attribute using the Parent\_Attribute\_Ref property

Entity, Attribute, and Key\_Group Diagram--UML Notation:



Entity, Attribute, and Key\_Group Diagram--IDEF1X Notation:

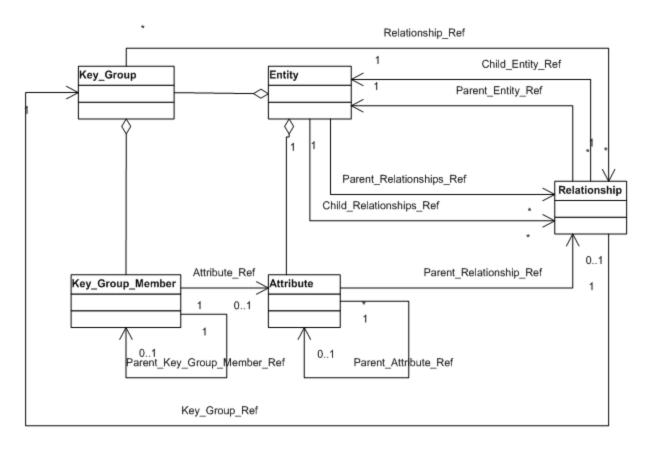


### Entity, Attribute, Key\_Group, and Relationship Diagram

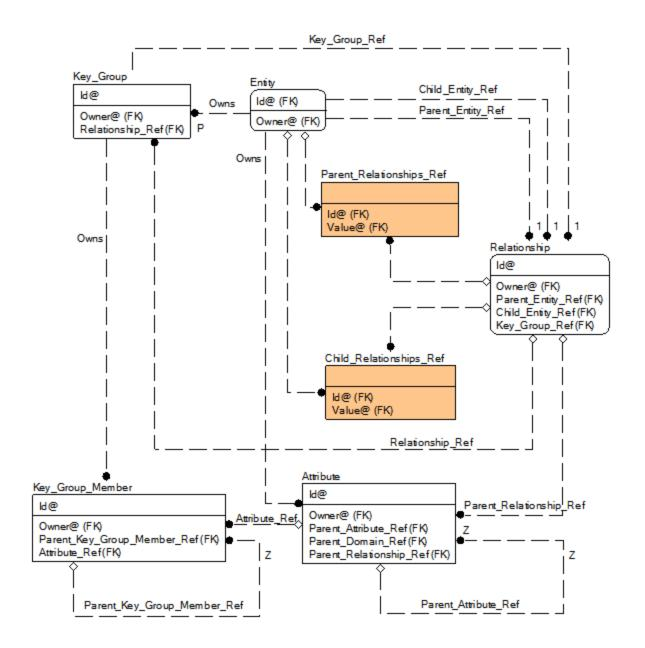
This diagram extends the prior diagram by adding Relationships. The following assertions are added:

- Key\_Groups reference their associated Relationships using the Key\_Group\_Ref property
- Relationships reference their associated Key\_Group using the Key\_Group\_Ref property
- Relationships reference their parent Entity using the Parent\_Entity\_Ref property
- Relationships reference their child Entity using the Child\_Entity\_Ref property
- The collection of *Relationships* in which an *Entity* participates as the parent is stored in the *Parent\_Relationships\_Ref* property. When viewed using SCAPI, this is held as a vector reference property on *Entity*. When viewed using ODBC, the associative table *Parent\_Relationships\_Ref* stores this information.
- The collection of *Relationships* in which an *Entity* participates as the child is stored in the *Child\_Relationships\_Ref* property. When viewed using SCAPI, this is held as a vector reference property on *Entity*. When viewed using ODBC, the associative table *Child Relationships Ref* stores this information.
- Attributes reference their parent Attribute using the Parent\_Relationship\_Ref property.

Entity, Attribute, Key Group, and Relationship Diagram--UML Notation:



Entity, Attribute, Key\_Group, and Relationship Diagram--IDEF1X Notation:



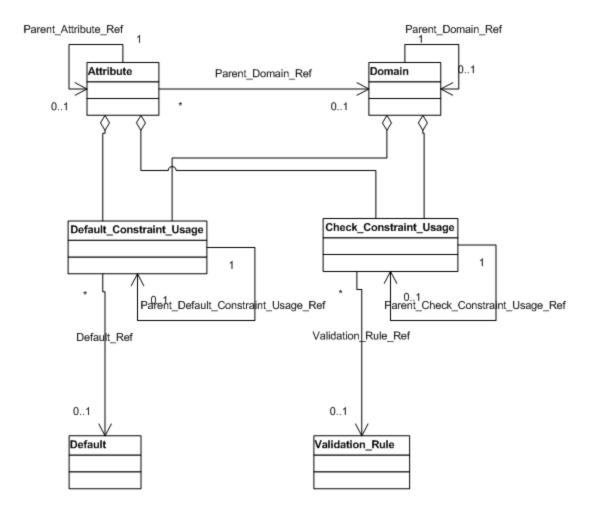
## 0

### Attribute, Domain, Default, and Validation Rule Diagram

This diagram shows the links between Attributes, Domains, Defaults, and Validation\_Rules. This diagram makes the following assertions:

- Attributes reference their parent Attribute using the Parent Attribute Ref property
- Attributes reference their parent Domain using the Parent\_Domain\_Ref property
- Domains reference their parent Domain using the Parent\_Domain\_Ref property
- Default\_Constraint\_Usage objects can be owned by Attributes or Domains
- Default\_Constraint\_Usage objects reference their parent using the Parent\_Default\_ Constraint\_Usage\_Ref property
- Default\_Constraint\_Usage objects reference their associated Default object using the Default Ref property
- Check\_Constraint\_Usage objects can be owned by Attributes or Domains
- Check\_Constraint\_Usage objects reference their parent using the Parent\_Check\_Constraint\_Usage\_Ref property
- Check\_Constraint\_Usage objects reference their associated Validation\_Rule object using the Validation Rule Ref property

Attribute, Domain, Default, and Validation Rule Diagram--UML Notation:



Attribute, Domain, Default, and Validation Rule Diagram--IDEF1X Notation:

